

## FAMILY STABILITY CENTER AT COLLEGE PARK



Family Stability
CENTER

## **JULY-SEPTEMBER 2023 DASHBOARD**

### **CLIENTS SERVED**



273

### **INTAKES**



## COUNSELING SESSIONS



### **REFERRALS**



## PRESENT CONCERNS

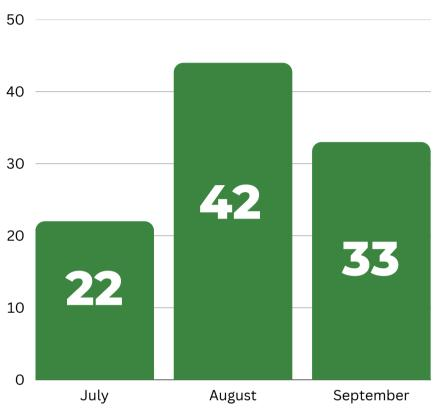
- COMPLEX PTSD (C-PTSD)
- POSITIVE AFFIRMATIONS
- EMOTIONAL REGULATION
- REPARENTING
- AUTHENTICITY

### **SPECIAL EVENTS**

- TAKING THE MASK OFF
- THE ART OF SELF-TALK
- GROUNDING
- HOW TO REPARENT YOURSELF

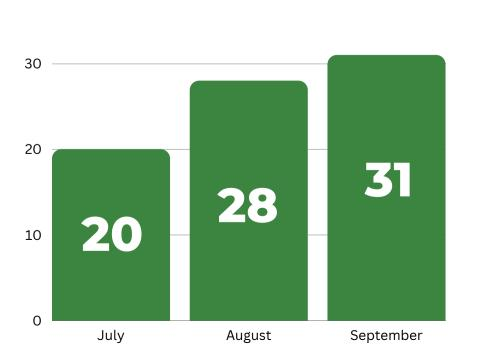
### 50

40



**SUPPORT GROUP** 

### **ALTERNATIVE THERAPIES**



### **SINGATURE EVENTS**

### **ART THERAPY**



### **BRUNCH & BREATHE**



**51**PARTICIPANTS

# NURTURING PARENTS WORKSHOP



16
PARTICIPANTS

## FAMILY STABILITY CENTER AT GASTON



## **JULY-SEPTEMBER 2023 DASHBOARD**

### **CLIENTS SERVED**



1,763

### **REFERRALS**



84

### **INTAKES**

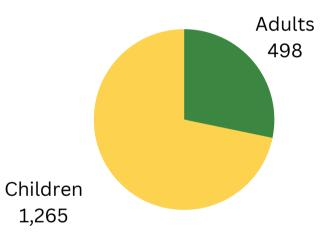






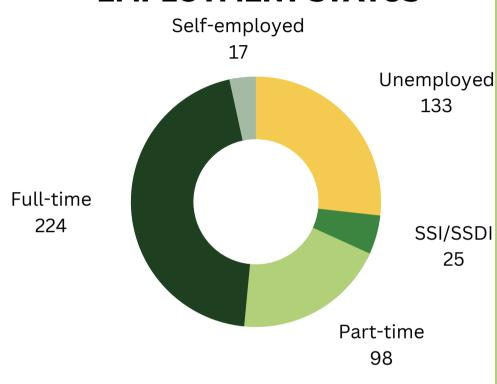
498

### **FAMILY COMPOSITION**

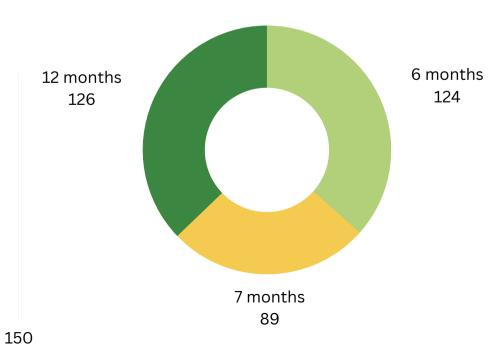




# CLIENT EMPLOYMENT STATUS



## CLIENT EMPLOYMENT RETENTION



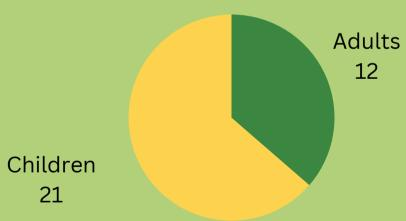
## **SPECIAL EVENTS**

# STRONG AFRICAN AMERICAN FAMILIES COHORT



**33** 

PARTICIPANTS



### **CAREER FAIR**



98
PARTICIPANTS

RECEIVED EMPLOYMENT POST-EVENT

# EARLY CHILDHOOD ACADEMY

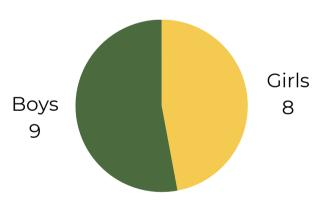


### **JULY-SEPTEMBER 2023 DASHBOARD**

### **TOTAL STUDENTS**



#### **GENDER**



#### **GRADES SERVED**



### **COGNITIVE SKILLS DEVELOPED**

- MATCHING
- SORTING
- PERCEPTION
- ATTENTION
- MEMORY
- CREATIVITY
- LANGUAGE & COMMUNICATION
- INFORMATION PROCESSING
- SPATIAL AWARENESS
- DECISION-MAKING

### **INSTRUCTIONAL HIGHLIGHTS**

- EXPANDED VOCABULARY RELATED TO BUILDINGS, CLOTHES, EMOTIONS, DAYS OF THE WEEK, WEATHER
- ENGAGED IN CONFLICT RESOLUTION THROUGH SEL
- PRACTICED TAKING TURNS USING TECHNOLOGY
- PRACTICED NAMING NUMBERS IN SETS OF 5

### **PROGRAM DAYS**



40

## AVERAGE DAILY ATTENDANCE



14

#### **MEALS PROVIDED**



120

### **FIELD TRIPS & SPECIAL EVENTS**

- PARENT ORIENTATION
- GRANDPARENTS' DAY BREAKFAST
- COMPASS COMMUNITY SCHOOLS DAY OF SERVICE

# FAMILY ENGAGEMENT OPPORTUNITIES

- PARENT ORIENTATION
- GRANDPARENTS' DAY BREAKFAST
- BRUNCH & BREATHE
- MOBILE MAMMOGRAM
- COMMUNITY BIKE RIDE
- MASK OFF WORKSHOP
- FOCUS GROUP

# GREEN LEAF LEARNING FARM



## **JULY-SEPTEMBER 2023 DASHBOARD**

### **FARM SALES**



### **VOLUNTEERS**



**50** 

### **SERIES & EVENTS**

- WELLNESS WEDNESDAYS
- AGRIPARTNERS WITH MSCS

# PRO2GO PRODUCE BENEVOLENCE



20

FAMILIES SERVED

60

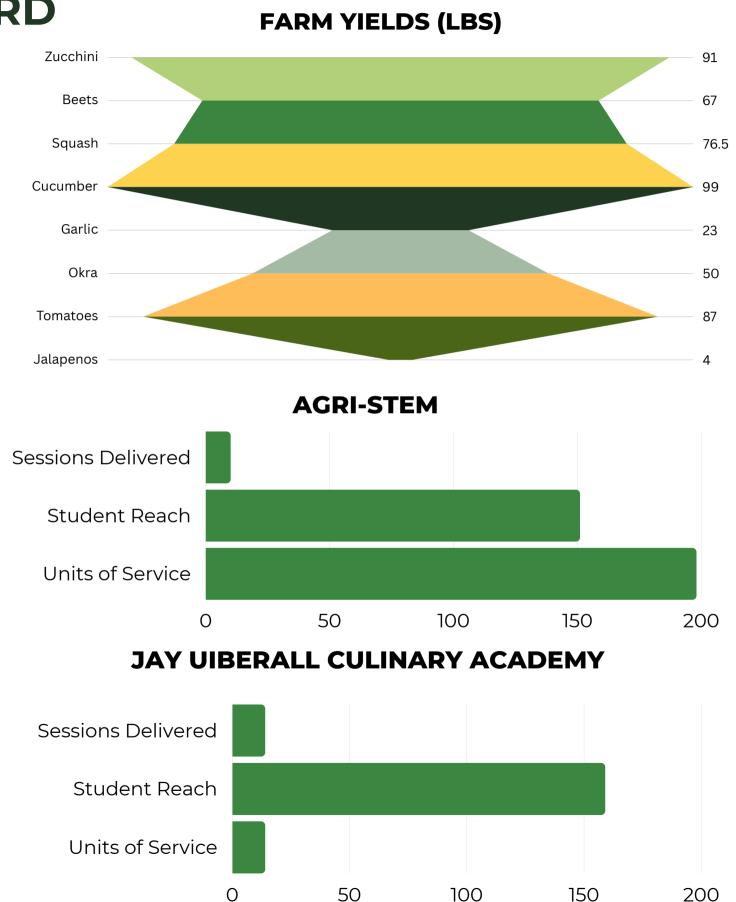
BAGS DISTRIBUTED

120

LBS OF PRODUCE

### **VOLUNTEER PARTNERS**

- INTERNATIONAL PAPER
- MEMPHIS AMBASSADORS
   PROGRAM
- VALERO



# URBAN AGRICULTURE MASTER CLASS SERIES



54
PARTICIPANTS

### **MASTER CLASS TOPICS**

- COMMUNITY
   ENGAGEMENT FOR YOUR

   FARM
- WEED MANAGEMENT
- MUSHROOM GROWING

### **PROJECT PARTNERS**

- USDA NRCS
- AGLAUNCH
- UT-TSU EXTENSION

# EXTENDED LEARNING ACADEMY



### **JULY-SEPTEMBER 2023 DASHBOARD**

#### **TOTAL STUDENTS**



**153** 

FALL **282** 

### **SITES**



3

#### **GRADES SERVED**



### **CURRICULA IMPLEMENTED**

- RETHINKED
- IXL
- ACT PREP
- ADVENTURE EDUCATION
- C2C CLIMB
- C2C PBS NEWSHOUR

### **PROGRAM FEATURES**

- ACADEMIC SUPPORT & REMEDIATION
- ARTS & EXTRACURRICULAR ENRICHMENT
- CAREER PATHWAYS EXPOSURE
- GOOD HEALTH & NUTRITION
- READING/LANGUAGE ARTS INSTRUCTION
- SOCIAL EMOTIONAL LEARNING
- STEM INSTRUCTION & ENRICHMENT
- STUDENT SUPPORT & COUNSELING

#### **PROGRAM DAYS**



SUMMER 14

**59** 

## AVERAGE DAILY ATTENDANCE

SUMMER



90

FALL **103** 

### **MEALS PROVIDED**



**870** 

**2,400** 

### **FIELD TRIPS & SPECIAL EVENTS**

- TALENT SHOW
- CELEBRATION OF MS. WARD'S 25
   YEARS OF SERVICE TO KNOWLEDGE
   QUEST
- FIT FRIDAY BOOTCAMP
- HOPES-N-HOOPS BEAT CAMP
- EXTENSION OF ELA TO GASTON
- NIKE 3K KIDS RACE
- FIELD TRIP TO THE NATIONAL CIVIL
   RIGHTS MUSEUM

### **PASSION CLUBS OFFERED**

- AGRI-STEM/AG-TECH
- BEST BUY TEEN TECH CENTER (BBTTC)
- CLUBHOUSE-TO-COLLEGE/CAREERS (C2C)
- JAY UIBERALL CULINARY ACADEMY (JUCA)
- CREATIVE ARTS
- CREATIVE WRITING

# EXTENDED LEARNING ACADEMY & EXTENDED



### **JULY-SEPTEMBER 2023 DASHBOARD**

Summer Outputs (K-8) – July 2023							
Program Component	Activity	Grades	Progra m Days		Participant Days		
Social Emotional Learning	SEL Lesson (Sesame Street In Communities Curriculum)	K-2nd	14	47	357		
	SEL Lesson (RethinkEd Curriculum)	3rd-8th	14	76	589		
Adventure Education	Adventure Ed: STEM & Reading Enrichment Activities	3rd-8th	14	76	617		
Reading/Language Arts Instruction	Adventure Ed: Reading Foundations (Heggerty Curriculum)	K-2nd	11	46	278		
	Adventure Ed: Reading Comprehension (Reading AtoZ)	K-2nd	11	47	285		
	Adventure Ed: Book Enrichment Activity	K-2nd	11	47	282		
Career Pathways Exposure	Adventure Ed: Teen Tech Exposure	7th-8th	11	22	108		
Extracurricular Enrichment- Passion Clubs	Club: Creative Writing	3rd-6th	3	44	86		
	Club: AgriSTEM	3rd-6th	3	47	86		
	Club: Creative Arts	3rd-6th	3	44	85		
	Club: Tennis	3rd-6th	3	45	93		
Good Health & Nutrition	Daily Recreation	K-8th	14	123	973		
	Healthy Meals (Lunches & Snack)	K-8th	14	123	1824		

Afterschool Outputs (PreK-8) - August - September 2023								
Program Component	Activity	Grades	Progra m Days	Unique Students	Participant Days			
Social Emotional Learning	Mindful Mondays/SEL Lesson	PK-2nd	7	49	209			
	Mindful Mondays/ SEL Lesson	3rd-8th	4	62	120			
	Student Support Group	6th-8th	4	39	73			
Academic Support & Remediation	Homework Help	PK-5th	30	165	1603			
	Tutoring (Language Arts)	K-5th	8	135	458			
	Tutoring (Math & Language Arts)	6th-8th	10	41	167			
Reading/Language Arts Instruction	Adventure Ed: Pre-K Skills	PK	8	19	71			
	Adventure Ed: Reading Comprehension	K-2nd	30	70	1358			
STEM Instruction & Remediation	AgriSTEM & Math Remediation	3rd-8th	21	100	736			
Career Pathways Exposure	Adventure Ed: Career Pathways	6th-8th	8	26	100			
	Club: Teen Tech Creative Discovery	6th-8th	6	29	85			
Good Health & Nutrition	Healthy Meals (Supper & Snacks)	PK-8th	39	209	3795			
	Recreation & Physical Activity	PK-8th	39	179	1568			